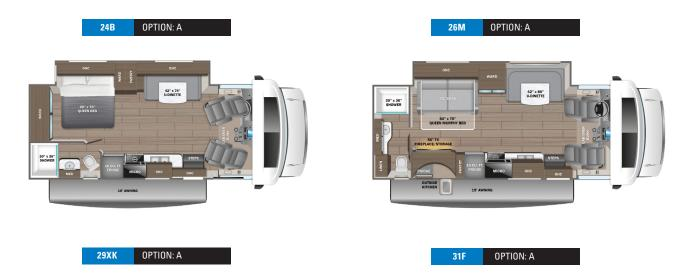

# **REDHAWK**











# **EXTERIOR SELECTION**



Standard Graphics Package

# **STANDARDS & OPTIONS**

#### **CUSTOMER VALUE PACKAGE**

- JRide®: Computer-balanced driveshaft, standard front and rear stabilizer bars, Hellwig® helper springs, rubber isolation body mounts One-piece, seamless, fiberglass front cap Automotive-bonded, panoramic window in front cap with power shade
- Heated holding tanks (12V pads) Electric patio awning with LED lights Black holding tank sprayer

- Sony® infotainment center with tilt/swivel, Apple® CarPlay and Android Auto™ Backup and side-view cameras LED HD Smart TV in living area

## DRIVING

Ford<sup>®</sup> E-450 chassis GVWR- 14,500 lb. GCWR- 22,000 lb. 5. Store 2.25 HP engine with 450 ft.-lb. torque 6-speed TorqShift® series transmission with overdrive 210-amp alternator Catalytic converter theft deterrent E-rated highway tires- LT225/75R16 Tire pressure monitoring system (TPMS) Power anti-lock brakes with power steering 7,500 lb. hitch with 750 lb. tongue capacity and 7-pin plug 12V chassis battery 55 gal. fuel tank Swivel driver and passenger seats (24B, 31F) Remote-controlled, side-view mirrors Tilt steering wheel Cruise control Hill start assist Electronic stability control Traction control Auxiliary start switch Power windows and door locks Driver and passenger airbags Privacy curtain for cab area

### **EXTERIOR**

EXTERIOR StrongholdVBL<sup>™</sup> roof, floor and sidewalls Bead-foam insulation (R-24 max roof, R-9 max floor, R-5 max walls) Tufflex<sup>™</sup> PVC laminated roof Aluminum running boards Fiberglass exterior walls with vinyl graphics Leveling jack prep Frameless windows Remote keyless cab entry Entrance door with industry's largest travel-view window Electric-powered entrance step with integrated house battery (2) high-output, marine-grade exterior speakers Slideout awning(s) Pass-through storage compartment with light (select models) Third brake light Roof ladder Prep for satellite dish Cable TV hookup with RG-6 coax

Digital antenna with signal booster

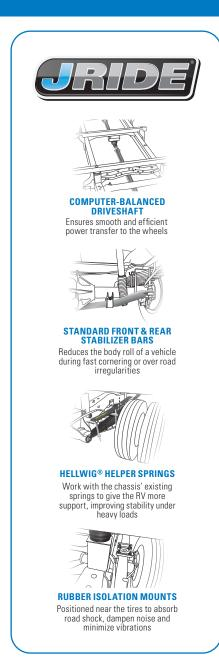
4,000W generator Solar prep 12V house battery Transfer switch with reverse polarity protection 30-amp electrical service 12.2 gal. propane tank (41 lb.) LP quick-connect hookup Exterior utility center Winterization drain system Outside shower 12V demand water pump Water filtration system

## INTERIOR

Overhead bunk with 750 lb. capacity and safety net 84 in. ceiling height High-intensity, recessed LED ceiling lights LED-lit slideout fascia Hardwood cabinet doors and drawer fronts Ball-bearing drawer guides Interior entrance door grab handle Interior command center Pleated blackout shades 15,000 BTU ducted A/C 30,000 BTU auto-ignition furnace Electric fireplace (26M) 6 gal. gas/electric DSI auto-ignition water heater Jayco-exclusive, easy-operation legless dinette table 2-point lap safety belts in all designated seating locations JBL® audio system 10 cu. ft. 12V refrigerator Furrion® all-in-one cooktop and oven Residential-size microwave Stainless steel kitchen sink Statiness steer Archien Sink Decorative kitchen backsplash Pop-up charging station with 120V outlet and USB plugs LED-lit pressed countertops Shower with decorative ABS surround and skylight Stainless steel bathroom sink Toilet with foot flush Vent fan in bathroom Queen-size bed with bedspread (24B, 29XK, 31F) Queen-size power Murphy Bed (26M) USB port and wireless charging in nightstands (29XK, 31F) USB port in cabinet over bed (24B, 26M) Under-bed storage (select models) Large wardrobes Bunks with industry-exclusive 300 lb. capacity each (31F) Smoke alarm Carbon monoxide detector Fire extinguisher

### **OPTIONS**

Automatic hydraulic leveling jacks Theater seating ILO dinette and additional TV in cab-over (24B, 26M) Theater seating ILO sofa (29XK, 31F) 200W solar panel with dual controller and second house battery Dual 13,500 BTU A/C units with power management system (26M, 29XK, 31F) Folding windshield sun shade



FLOORPLAN	GVWR (Ibs.)	GCWR (Ibs.)	WHEEL BASE	OVERALL LENGTH	EXTERIOR HEIGHT WITH SATELLITE AND A/C	EXTERIOR WIDTH	INTERIOR HEIGHT	FRESH WATER CAPACITY (gal.)	GRAY WASTE WATER CAPACITY (gal.)	BLACK WASTE WATER CAPACITY (gal.)
24B	14,500	22,000	181″	26′ 8″	11' 6″	100″	84″	43	40	31
26M	14,500	22,000	181″	28' 8"	11' 6″	100″	84″	44	41	32
29XK	14,500	22,000	223″	32′6″	11' 6″	100″	84″	44	41	32
31F	14,500	22,000	223″	32′6″	11′ 6″	100″	84″	47	41	31

#### Meet your Jayco Dealer

# Scan OR code for pecification



Some specs at the time of print may include estimates. For the most updated information, please visit Jayco.com

#### Jayco Inc. | P.O. Box 460 | Middlebury, IN 46540

See dealer for further information and prices. All information in this brochure and on www.jayco.com is the latest available at the time of publication approval. Jayco reserves the right to make changes and to discontinue models without notice or obligation. Photography may show optional equipment or props used for decoration purposes only. RVs built for sale in Canada may differ to conform to Canadian codes. JAYCO and the JAYCO BIRD IN FLIGHT are registered trademarks of Jayco, Inc. Printed in USA 2/25 ©2025 Jayco, Inc. 2032954

#### Jayco - Part of Jayco Family of Companies